Deliverable 3.7.3/T2.7.3

E-LEARNING METHODOLOGY AND MATERIALS

Leading partner:

TTK / Tallinna Tehnikakõrgkool /TTK University of Applied Sciences



Project partners:

KRAO / Kouvolan Rautatie ja Aikuiskoulutus OY



TSI/TTI / Transporta un Sakaru Instituts / Transport and Telecommunication Institute



HAMK / Hämeen ammattikorkeakoulu /Häme University of Applied Sciences



RTU / Rigas Tehniska Universitate /Riga Technical University









Content list

1.	Introduction	3
2.	Study Environment Development Plan: E-Learning	4
3.	Designing E-Learning Modules for the EDU-RAIL Project	5
4.	E-Learning Methodology: Pedagogy, Tools and Environments	6
5.	Storyboards for the Modules and Courses	6
6.	EDU-RAIL Inquiry: Common Principles for Cross-Studying	7
7.	Quality Criteria for Online Implementation	8
8.	Recommendations for the Principles for Cross-Studying to Achieve 15	5 Credits
		10
9.	Sources	11
10.	Annex 1. EDU-RAIL Inquiry: Questions and Answers	12
11.	Annex 2. Daily Programme for Module 3 and Summary Tables for	
	modules 1,2,4,5	18







1. Introduction

As in the Third Steering Group and Management Meeting of the EDU-RAIL Project in Riga, Latvia (01.11.2017), it was stated that HAMK is starting the development work for EDU-RAIL e-learning platform and e-learning materials principles with cooperation of the HAMK Professional teacher education (AOKK). The focus is to develop an e-learning platform that supports learning facilities and that is easy to use. Another target is to develop an e-learning platform and e-learning materials so that it would be possible for a student to choose and build a customized module from all the EDU-RAIL partners' virtual courses that would be available in a virtual EDU-RAIL e-learning platform. The teaching platform and methods can be piloted within the module HAMK is responsible for. Working period will be from November 2017 until the end of March 2018. It was decided that the regulations for joint use of the above mentioned e-learning platform for students will be discussed and agreed on the final Steering Group Meeting of EDU-RAIL.

The following report has been made by the working group Dr. Jaana Kullaslahti (leader), Tarjaleena Tuukkanen, Dr. Nina Karasmaa and Teppo Sotavalta







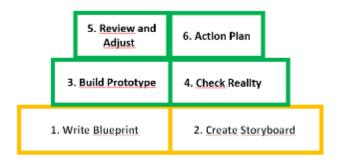
2. Study Environment Development Plan: E-Learning

The focus was on designing an e-learning environment plan for the EDU-RAIL project. The goal of this plan was to develop principles for designing e-learning modules and cross-institutional studies between EDU-RAIL partners. This would enable students to choose special courses from the e-learning modules of all the EDU-RAIL partners.

EDU-RAIL as a whole was worked out by utilising the Carpe Diem model and several workshops. The first workshop involved working out the overall principles and goals. The HAMK module was planned by utilising the results from this workshop and making a HAMK implementation plan from these. Answers to questions that arose as a result of the work done in the workshop were sought by means of an inquiry sent to the partners.

Carpe Diem is an internationally recognised e-learning design model used around the world. It is a team-based approach to learning design, suitable for designing or redesigning courses, modules, units or programs. The idea behind Carpe Diem is competence-based and student-centred learning. The Carpe Diem process can be broken down into six steps: writing a blueprint, making a storyboard, building a prototype, checking reality, reviewing and adjusting, and forming an action plan. (Salmon, G, 2017 http://www.gillysalmon.com/carpe-diem.html)

Carpe Diem learning design methodology



Gilly Salmon http://www.gillysalmon.com/carpe-diem.html (CC BY-NC-ND 4.0)







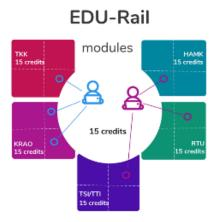
3. Designing E-Learning Modules for the EDU-RAIL Project: Workshop Outcomes

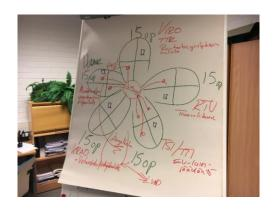
The mission of EDU-RAIL e-learning and modules; essential aspects to achieve:

- · student-centred learning;
- students gain a real opportunity to choose courses (15 credits) from the modules of the EDU-RAIL partners;

enhance cross-border cooperation among teachers, students and practitioners in the future;

- supporting the harmonisation process of railway education;
- improving the quality of the workforce and gaining a better understanding of crossborder transportation;
- · international module for students:
 - gaining competence in intercultural communication and teamwork,
 - encouraging international study and work;
- E-Learning enhances the digital competence and networking of teachers and students:
 - involving multicultural teams;
- consists of face-to-face learning (starting and/or ending) and e-learning.











4. E-Learning Methodology: Pedagogy, Tools and Environments

- · project & assignments in multicultural groups;
- mutual interaction, communal working, learning from others and sharing experiences;
- starting and closing face-to-face;
- real-time webinars and meetings (e.g. Skype, WebEx);
- learning platforms (e.g. Moodle);
- open access materials using a CC-license;
- distance learning and classroom learning at the same time with suitable communication tools in the classrooms



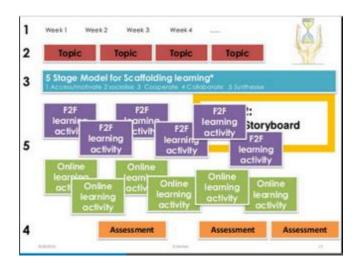
5. Storyboards for the Modules and Courses

All the courses and modules should have a storyboard showing the process of teaching, learning and assessment. The storyboard should work out the schedule, bringing a sense of flow and alignment between the various learning activities, outcomes, interaction, guidance and assessment. Moreover, it should take account of digital tools and environments (online or face-to-face). The storyboard is based on a pedagogical approach and solutions.









Gilly Salmon http://www.gillysalmon.com/carpe-diem.html (CC BY-NC-ND 4.0)

6. EDU-RAIL Inquiry: Common Principles for Cross-Studying

An EDU-RAIL inquiry was sent to all EDU-RAIL partners. Three educational institutions replied to the inquiry and their answers are summarised in Appendix 1. Based on the answers and the results from the workshops, quality criteria and principles for cross-studying were then formulated. The questions to the inquiry are shown below as follows:

- 1. Describe the target groups of your EDU-RAIL module.
- 2. What is the starting level required by the students?
- 3. The goal is for EDU-RAIL modules to be freely available to the students of the project partners. How will this be enabled by your module?
- 4. What are the critical issues with regard to making the modules available to students of other partners in the project?
- 5. What kind of digital tools are you going to use for your module? Specify at least a learning platform (LMS), online materials, web conferencing tools and group work tools. Do you have any other special application that is needed? If so, please name it.
- 6. How do international students enrol in your module? What kind of information do you need for students to enrol?
- 7. How do you evaluate the performance of international students in your module?
- 8. What kind of guidance could you provide for virtual students?







- 9. What kind of technical support is available if needed?
- 10. Would you like to raise any other issues? If so, what?

7. Quality Criteria for Online Implementation

The principles for cross-studying are set against the backdrop of electronic university of applied sciences (eAMK) quality criteria, which are recommended for use in the implementation of EDU-RAIL modules. Some of the principles which should be followed in particular are outlined below.

1. Target groups and users:

Users and their needs are taken into consideration in the planning and the production phase, as well as during the implementation:

- the starting level requirement for all students will be defined in the course description;
- if necessary, the starting level can be established. Students participating in a course will have adequate basic information and knowledge for completing the course.

2. Content and materials:

The content and materials will support the achievement of the learning objectives:

- the materials will be ascertained reliable and up to date. Any outdated materials will have been updated;
- the online implementation will utilise materials, which the institution has the right to access. References and copyright information will be marked appropriately;
- an agreement will have been made regarding saving and utilisation procedures related to the materials produced by students during a course.

3. Tools:

The online tools will support learning and the learning objectives:

- the implementation will utilise online tools that support the achievement of the learning objectives, the pedagogical approach used and the work processes of the professional field in question;
- instructions for accessing the online platform, the applications and tools to be used, as well
 as the creation of user accounts, will be easy to understand and located on the online
 platform or linked to it;







- the course description will list the basic equipment required for completing the course, as well as other necessary applications;
- the implementation will involve accessing online tools, which support the achievement of the learning objectives, are pedagogically justified, and are suitable for professional work processes;
- instructions for accessing the online platform and tools, downloading applications and creating a user account will be available on the online platform.

4. Assessment:

Assessment will be transparent, continuous and versatile with a focus on developing reflection skills:

evaluation will be performed throughout the learning process and it will be carried out by versatile methods. The students will participate in self-evaluations and peer reviews using the online platform tools.

5. Interaction:

Interaction will support the achievement of the learning objectives:

• the teacher and the students will have opportunities for mutual interaction, communal working, learning from others and sharing experiences online.

6. Guidance and feedback:

Guidance and feedback will be timely and available for the duration of the course:

- the arrangement and implementation methods of student guidance will be described on the online platform;
- the people in charge of student guidance and the channels and schedules related to it will be described on the online platform;
- the online platform will have a channel for the students' feedback and questions.

7. Support services:

Support will be available in case of pedagogical or technical challenges:

 agreements will have been made regarding the response times for support requests and the opening hours of helpdesk services. The times will be listed on the online platform;







- the students will find contact information on the online platform, through which they can receive help regarding any questions they may have about the content and
- completion of their studies or any technical problems. The students will be able to use a variety of tools to submit support requests.

8. Assignments:

The learning assignments will promote the achievement of the learning objectives. They will be working life oriented, enabling each student's individuality to be taken into account. The work methods chosen for the implementation will support communal information building and competence sharing:

• the assignments will be suitable for online learning and can be completed online either individually or in collaboration with other students.

8. Recommendations for the Principles for Cross-Studying to Achieve 15 Credits

The offered courses will appear as a harmonic ensemble to the student. The principles for crossstudying should be confirmed by the partners in cooperation with one another:

- the partners will agree on which parts of the modules will be offered virtually. Mutually, they
 will also agree on the courses offered per academic year. Each partner will offer at least
 one part of a module per semester;
- 2. the offered courses will be compiled on a joint website to be viewed by the students. The website will display implementation plans and registration instructions, as well as the necessary tools and contact information;
- 3. students will ascertain the suitability of the studies to their study programmes at their respective universities or educational institutions;
- 4. students will register at a university or educational institution offering the studies. This will involve filling out a form, available on the website, by the appointed deadline;
- 5. the implementation will involve a learning platform provided by the university or educational institution and appointed tools will be used for working on the studies;
- 6. during the implementation, the provider of a module or any part of it will assume responsibility for student guidance in terms of content and technique;







- 7. the overall assessment of a module or part of it will be completed within one month after the module ends.
- 8. the university in charge of implementation will forward each student assessment to the student's home university or educational institution within one month after the module or part of it ends,
- the modules or parts of them implemented in the EDU-RAIL project will be licensed with either the CC BY-NC-ND or the CC BY-SA license, or © All rights reserved (https://creativecommons.org/licenses/)

9. Sources

eAMK. 2017. Verkkototeutusten laatukriteerit. http://www.eamk.fi/fi/opintotarjonta/laatukriteerit/ eAMK. 2017. Quality Criteria for Online Implementations.

http://www.eamk.fi/en/courses-offering/quality-criteria/

The common principles for EDU-RAIL cross-learning:

https://forms.office.com/Pages/ResponsePage.aspx?id=RfDS-

<u>0yzc0aVNI8jdDVc7PcTdYz4inJOr6fxwmEKBeRUOTFJQjQ2VDBEWThQWjI5TFFSNzBTWThORC</u> 4u

Salmon, G. 2017. Carpe Diem – A team based approach to learning design.

https://www.gillysalmon.com/carpe-diem.html

Creative Commons: https://creativecommons.org/licenses/





11



10. Annex 1. EDU-RAIL Inquiry: Questions and Answers

Describe the target groups of your EDU-RAIL module			
Answer 1	Answer 2	Answer 3	
Railway operating	All driver students	Students of the EDU-RAIL partners;	
companies, railway		elective studies for students at a	
infrastructure companies,		university of applied sciences (UAS)	
railway-related authorities		in the final stages of their studies	
and regulators, consultants		oriented towards the railway sector.	
and railway vocational		Suitable for all partners, reflecting	
education and training		the transformation of the operational	
(VET) organisations		environment of the railway sector as	
		competition is opened to it. Suitable	
		also for the staff off organisations	
		involved in the competitive tendering	
		of continuing education.	
2. What is the starting	2. What is the starting level required by the students?		
Answer 1	Answer 2	Answer 3	
Basic knowledge of railways	At least secondary level	Very suitable for the UAS profiling	
and railway systems	studies completed	third-year studies. At the	
	either in high school or	professional level, suitable for	
	vocational school	people already employed by the	
	(Finland).	sector: e.g. maintenance, rolling	
		stock, operating and infrastructure.	
3. The goal is for EDU-RAIL modules to be freely available to the students of the			
project partners. How	w will this be enabled by	your module?	
Answer 1	Answer 2	Answer 3	
Access will be the same for	The structure of the	At HAMK, the UAS Presidents	
all EDU-RAIL modules: xx	module is easily	signed a document in 2017, enabling	







will save all outcomes of the EDU-RAIL partners and process them after the project ends. For access during the third year, it will be necessary to have approval from the leading partner of the module. After that is obtained, xx will open limited time access.

delivered to students, but its content will have to be modified in every country, --> different national rules! cross-studying. This goes by the name of the "eAMK project".
Agreements concerning cross-studying can be made by the same principles with the EDU-RAIL project partners. From the partners, this entails implementation in English along with the provision of access to virtual participation, lectures and group work.

4. What are the critical issues for making the modules available to the student of other partners in the project?

Answer 1	Answer 2	Answer 3
Functioning of the EDU-	All national rules or	Subject to agreement on the flexible
RAIL administration outputs	those of the operators.	acceptance of a student to study at
after the project ends.		another institution and a flexible
		procedure for getting the right to
		study into the data and data systems
		of the partner institution. In addition,
		virtual learning must be enabled.
		Assessments must be transferred to
		the student's home university in
		nearly real time. Crediting the
		assessments should be flexible at
		the student's home university (e.g.
		mutually agreed numbers of credits).

5. What kind of digital tools are you going to use for your module? Specify at least a learning platform (LMS), online materials, web conferencing tools and group work tools. Do you have any other special application that is needed? If so, please







name it.		
Answer 1	Answer 2	Answer 3
The Centre for	Optima.	Moodle, Skype or WebEx, materials
Occupational Safety (TTK)		planned for online learning: brief
has access to Moodle and		lecture-like spots, which articulate
related tools. Skype is also		activating tasks, authentically real-
available.		time group work between groups.
		Classrooms need access to real-
		time virtual studies: e.g. through
		microphones placed in the
		classroom so that the distance
		learning student can hear the
		discussion and be a virtual part of
		the class.
6. How do international students enrol in your module? What kind of information		
do you need for stud	lents to enrol?	
Answer 1	Answer 2	Answer 3
Students have to do the	Only by participating in	Students are accepted in the same
following: 1. Verify their	our courses. Most of	way as students of the open UAS
home university, 2. Indicate	our module content is	are accepted. For the partner
which courses they wish to	specialised in the	universities, studies are free of
register for, 3. Agree to the	operations of our	charge. Students must give notice of
terms of use for output that	national operator	each course or module they wish to
is classified under		apply for, along with the name of the
intellectual property.		degree programme offering the
		course or module. In addition, the
		students fill out a registration form
		indicating their name, personal
		identification number, and contact







		information, as well as their
		nationality, native language,
		educational background and
		completed degree/degrees.
7. How do you evaluate	the performance of inte	rnational students in your module?
Answer 1	Answer 2	Answer 3
It is necessary to develop	By exam; not ready yet.	The studies are assessed on a scale
this issue. Questionnaires		of 1–5. Students get a document in
may have to be developed		English about the completion of a
for future users. One		course or module and with this they
question that is still open is		can apply to get credits for their
this: "Who will follow?"		degrees at their respective
		universities. Flexible, real-time
		progression of study attainments
		should be agreed with the partner
		universities.
8. What kind of guidan	ce could you provide for	virtual students?
Answer 1	Answer 2	Answer 3
The Institute of Logistics	Don't know; haven't	Tutoring in studies and questions
may be able to provide	discussed this yet	related to applying for such. The
support. However, it is		questions of how the modules will be
problematic again, so the		carried out and how the students will
problematic again, so the project is closed. Partly, the		carried out and how the students will participate in the studies in practice
project is closed. Partly, the		participate in the studies in practice
project is closed. Partly, the outputs are in need of		participate in the studies in practice should be covered at the beginning
project is closed. Partly, the outputs are in need of upgrading. Both the		participate in the studies in practice should be covered at the beginning of the studies. Group work can be







		given on the tasks.
9. What kind of technical support is available if needed?		
Answer 1	Answer 2	Answer 3
Theoretically, the Institute of	Optima system.	The students will be made familiar
Logistics of the TTK might		with the HAMK data systems and,
give some technical support		for instance, Moodle, Skype and
		WebEx access. At the beginning of
		the studies, students will get
		electronic data processing (EDP)
		user names and passwords. IT
		guidance for accessing the systems
		will be available to students.
		Challenges may be encountered if
		the students have different kinds of
		computers (e.g. Mac). During office
		hours, case-specific support will be
		available for IT challenges. Students
		will be personally responsible for
		ensuring that the speeds of their
		internet connections are sufficient.
		The groups will agree amongst
		themselves on the working methods
		of group work and the tools to be
		used therein.
10. Would you like to rai	se any other issues? If s	o, what?
Answer 1	Answer 2	Answer 3
It will be necessary to	No issues.	The partner universities should
approve the tools of access		agree amongst themselves on
at both the beginning and		registration procedures, which







the end.	should preferably be of the same
	type at the various universities. In
	addition, they should agree on
	flexible and rapid transfer
	procedures between universities
	following the courses. Registration
	should not entail, for example,
	passport data. The personal
	identification number should be
	sufficient identifying data. One issue
	that could be brought up is the
	question of whether the universities
	should have common pages and
	instructions about the courses or
	whether the universities should offer
	these studies independently.







Annex 2. Daily Programme for Module 3 and Summary Tables for Modules 1,2,4,5

Module 3 related material for daily programme

Passenger Rail Transport Opens to Competition

Theme 1, Market

The Opening Railway Market

The passenger traffic market is changing through a tendering process in the big Helsinki area by year 2021. The long distance train market will be open for the competition in 2024. What kind of changes can we expect? The freight market opened to competition in 2007. What kind of changes have we seen because of that? What is the situation today? How are the changes reflected in the traditional railway professions in the labour market?

Lecture 1 12:00–16:00

Theme The General Framework

Learning objective

By means of a lecture + discussion, to go through the essence of the legislative transformation brought about by the EU Railway Packages. The objective is for all who attend the lecture to gain an understanding of what opening the markets to competition means and what is at stake.

Learning environments and teaching materials

A classroom/virtual classroom, a projector, PowerPoint (PP) material, small group discussions, a flip chart.

Teaching and guidance methods

With the help of a projector, show in appropriate bits the background of competitive tendering and its progress through time, interspersed with group discussion and learning the issues at hand together.

Learning assessment and feedback

Observe the small group discussions in progress and how the topic is absorbed.







Task between lectures

As a self-learning task, everyone watches a video (from minutes xx:xx to minutes yy:yy) of the press conference held by the Ministry for Transport and Communication on 9 August 2017.



https://www.youtube.com/watch?v=fHUW9z_jbFg&feature=youtu.be

Learning objective

Through self-learning, to acquire the underlying information for an exercise in plans for launching competitive tendering, the roles of the various parties, the envisaged schedules and the main concepts.

Lecture 2 12:00-16:00

Theme On Competition and Tendering. Experiences of other Countries. /Honkatukia Learning objective

To gain a general understanding about the differences between the tendering models presented in the lecture and how these tendering models have been used in different countries.

Learning environments and teaching materials

A classroom/virtual classroom, small group work, a projector, PowerPoint (PP) material. Teaching and guidance methods







As graphically as possible, go through the theory of competitive tendering and the experiences of other countries. Open discussion with some questions as follows: What is the difference between the various tendering models? Which tendering models have been used in other countries?

Learning assessment and feedback

Observe the small group discussions in progress and how the topic is absorbed. Observe how group members participate in the small group discussions as well.

Lecture 3 12:00-16:00

Theme

Some conditions for the introduction of competition (MTC working group 2009–2010), conclusions and recommendations (MTC 21/2012), and recommendations (Honkatukia)

Learning objective

To gain a practical perception of the tendering environment and how long the Ministry was involved in sustained background work that progressed in stages. To compare the report by the working group of the Ministry and account given by Honkatukia. To make personal observations on the sustained preparatory work, the measures taken and the implementations. To arrive at some personal conclusions about the preparatory work of competitive tendering.

Learning environments and teaching materials

A classroom/virtual classroom, small group work, a projector, PowerPoint (PP) material.

Teaching and guidance methods

Stimulate discussion and coach/guide observations and notes.

Learning assessment and feedback

Observe the small group discussions in progress and how the topic is absorbed. Observe how group members participate in the small group discussions as well.

Exercise

Form groups and give the groups the topics of the exercises.







Lecture 4 12:00-16:00

Theme Tendering postponed by new contracts. Passenger rail transport opens to

competition: Press release, 09.08.2017 (short). Press release, 09.08.2017 (long). Fact sheet 73/2017 (published 9.8.2017). Fact sheet 74/2017 (published

9.8.2017). Fact sheet 77/2017 (published 17.8.2017).

Learning objective

To become familiar with the material of the press conference held on 9 August 2017 and, through the material, with the phasing and the objectives of competitive tendering.

Learning environments and teaching materials

A classroom/virtual classroom, small group work, a projector, PowerPoint (PP) material.

Teaching and guidance methods

Stimulate discussion and coach/guide observations and notes.

Learning assessment and feedback

Observe the small group discussions in progress and how the topic is absorbed.

Observe how group members participate in the small group discussions as well.

Task between lectures

As a self-learning task, everyone watches a video (from minutes xx:xx to minutes yy:yy) of the press conference held by the Ministry for Transport and Communication on 9 August 2017.

https://www.youtube.com/watch?v=fHUW9z_jbFg&feature=youtu.be









Lecture 5 12:00–16:00

Theme The MTC notification regarding the upcoming tendering of commuter transport

(Tenders Electronic Daily (TED) (15.09.2017). VR aims for a strong position in

competitively tendered passenger services. Carnegie report no. 1 and

Carnegie report no. 2

Learning objective

To become familiar with the notification of the competitive tendering of regional rail transport in southern Finland, given by the Ministry in compliance with the TED notification procedure, and the bulletin by VR Group Ltd, on the basis of which VR Group Ltd is aiming for a strong market position in tendered transport. The lecture focuses on becoming familiar with the Carnegie reports 1 and 2, which were provided for the Ministry as preparatory studies.

Learning environments and teaching materials

A classroom/virtual classroom, small group work, a projector, PowerPoint (PP) material.

Teaching and guidance methods

Stimulate discussion and coach/guide observations and notes.

Learning assessment and feedback

Observe the small group discussions in progress and how the topic is absorbed. Observe how group members participate in the small group discussions as well.

Lecture 6 12:00-16:00

Theme Regional reviews of passenger rail transport (Preparatory studies for the

preparation of the introduction of competition to passenger rail transport,

Ramboll/Strafica). Experiences in the introduction of competition (VR Group Ltd).

Learning objective

To become familiar with the competitive tendering background material made by the Ramboll/Strafica consulting group, as well as the experiences of tendering processes already carried out in different European countries, compiled by VR Group Ltd.







Learning environments and teaching materials

A classroom/virtual classroom, small group work, a projector, PowerPoint (PP) material.

Teaching and guidance methods

Stimulate discussion and coach/guide observations and notes; listen.

Learning assessment and feedback

Observe the small group discussions in progress and how the topic is absorbed.

Observe how group members participate in the small group discussions as well.

Task between lectures

As a self-learning task, everyone watches a video (from minutes xx:xx to minutes yy:yy) of the press conference held by the Ministry for Transport and Communication and the Helsinki Regional Transport Authority (HSL) on 4 October 2017.

https://www.lvm.fi/passenger-rail-transport-opens-to-competition https://www.youtube.com/watch?v=9J-HJ-



JJSEI&feature=youtu.be Information event on competitive tendering of the regional train services in southern Finland

Learning objective

To reflect on everything learned by writing 2–3 pages (.doc/.docx). The next lecture will begin by discussing the topic of the task between lectures together.

12:00-16:00 Lecture 7

Theme

The summary lecture, "The Opening Railway Market", and Sirpa Pietikäinen's interview (National Coalition Party (KOK)), a Member of the European Parliament, on the subject, "The EU may not necessarily obligate Finland to tender rail transport".







Learning objective

To go over the main parts in summary. To measure learning.

Learning environments and teaching materials

A classroom/virtual classroom, small group work, a projector, PowerPoint (PP) material.

Teaching and guidance methods

Stimulate discussion and coach/guide observations and notes; listen.

Learning assessment and feedback

Observe the small group discussions in progress and how the topic is absorbed.

Observe how group members participate in the small group discussions as well.

Lecture 8 12:00-16:00

Theme Exam

Learning objective

To provide a written presentation in the exam of the competency acquired during the course.

Learning environments and teaching materials

A classroom/virtual classroom

Teaching and guidance methods

Supervision

Learning assessment and feedback

Exam assessment on a scale of 1–5 + peer assessments of the assignments (group work) = total course assessment

Collect student feedback + development ideas about the course







MODULE 1 Single European Railway Area		
Total volume of the module	15 credit points	
General objective of the module	 to acquire the skills of applying the main documents of the sphere of the EU transport policy according to the tasks of development of the particular transport organizations; to introduce students to the key principles of transport policymaking in an international context; to provide students with an understanding of the fundamentals of rail transport planning in the context of wider policy making; to equip students with a conceptual and practical understanding of rail transport appraisal 	
E-learning subjects,	e-learning materials	

Introduction. Content of EDU-RAIL project	
EDU-RAIL project. Brief description.	Text
Structure of training programme	Text
Website of project	Hyperlink
General objective and outcomes of the module "Single European Railway Area"	Text







1. European Transport Policy	
Transport Policy Formulation and Implementation	Text. Presentation. Transport policy. Basic principles. Presentation. European policy on intermodal transport Textbook. Transport Policy Formulation and Implementation
White paper 2011. Roadmap to a Single European Transport Area - Towards a competitive and resource efficient transport system	Text White Paper 2011. Official documents of European Commission. White Paper 2011. Presentation.
TEN-T and transport policy	Text TEN-T core network corridors. Official documents of European Commission. TEN-T European Core Network Corridors. Map TEN-T European Core Network Corridors (Video)
2. Legislation of Single European Railway Area	
Railway packages	Text Towards Single European Railway Area. Presentation Digital Single European Railway Area. Presentation
First railway package	Text First railway package. Official documents of European







	Commission.	
Second railway package	Text	
package		
	Second railway package. Official documents of European	
	Commission.	
	Second railway package. Hyperlink.	
Third railway package	Text	
	Third railway package. Official documents of European	
	Commission.	
	Third railway package. Hyperlink.	
Fourth railway package	Text	
	Fourth railway package. Official documents of European	
	Commission.	
	Fourth railway package. Hyperlink.	
	Directive 2012-34-EU Establishing a Single European	
	Railway Area	
	Single European Railway Area (Video)	
3. Single European Railway		
Area content		
	Text	
E-learning material (title) 1		
	The Future of Rail in Europe (video)	
	European Railway System. Part-1. Textbook	
	European Railway System. Part-2. Textbook	







European Railway System. Part-3. Textbook
Digital Single European Railway Area-1. Textbook
Digital Single European Railway Area-2. Textbook

4. European Railway Governance	
European Railway Agency	Text European Railway Agency. Hyperlink
The European Rail Network for Competitive Freight	Text Regulation EU 913/2010 - European Rail Network for Competitive Freight. Official documents of European Commission.
E-learning material (title) n	Type of e-learning material (Presentation, Text book, Official documents of European Commission, Hyperlinks to websites, Multimedia)

5. Rail Research and Innovation in Europe	
Shift2Rail	Text Shift2Rail. Hyperlink Shift2Rail. Video
Rail Research and Shift2Rail	Text







Council Regulation No 642/2014 of 16 June 2014 establishing
the Shift2Rail Joint Undertaking Файл
Shift2Rail: driving innovation on railways. Textbook
European Transport Research and Innovation. Textbook
Research for a Smart and Competitive Railway System. Textbook

|--|

Additional information	
*Module 2. General professional knowledge and requirements regarding the license	Text Hyperlink to e-learning materials of Module 2.
*Module 3. Service Oriented and Intelligent Transport System in the Context of Opening Markets	Text Hyperlink to e-learning materials of Module 3.
*Module 4. Control and Command Systems of Rail Traffic	Text Hyperlink to e-learning materials of Module 4.







*Module 5. Logistic	Text
Management and Operating of	Hyperlink to e-learning materials of Module 5.
Rail Transport	3 3 3 3 3 3 3 3 3 3 3 3 3 3 3 3 3 3 3 3

^{*}the sections describing the related parts of other modules

MODULE 2 General Professional Knowledge and Requirements		
General objective of the module	The objective of the "general training" is to provide "general" competence on all aspects that are relevant to the train driver's profession and other railway safety related aspects. The general training in this respect will focus on basic knowledge and principles that are applicable independently of the type and nature of rolling stock or infrastructure.	
Subjects of the module	 Professional Knowledge of Safety Principles Professional Knowledge of Trains and Rolling Stock Professional Knowledge of Railway Technologies Dangerous Goods Dangerous Goods 	
Selected E-learning subject: The General Training objectives and e-learning		
Covered ECTS	The course is expected to provide 3 ECTS, comprising 16 academic hours of face-to-face instruction and 62 academic hours of independent study.	







Type of learning material	Text book
-learning material	
(Presentation, Text book,	
Official documents of	
European Commission,	
Hyperlinks to websites,	
Multimedia)	
Learning objectives	General objective:
	acquiring the knowledge and procedures regarding of railway
	technologies, including safety principles and the philosophy behind
	operational regulations;
	 acquiring knowledge and procedures regarding the risks related to railway operation and the various means to be used to combat them; acquiring knowledge and procedures regarding the principles guiding one or more railway operating modes; acquiring knowledge and procedures regarding trains, their composition and technical requirements on traction units, wagons, coaches and other rolling stock.
Learning outcomes	Learning outcomes
	Student can:
	 understand the specific requirements for working in the profession
	of driver, its importance, and the professional and person
	demands (long periods of work, being away from home, etc.);
	- apply staff safety rules identify rolling stock know and apply







	working method in a precise manner;
	 identify the reference and applications documents (manual procedures and manual of lines as defined the 'Operations' TSI driver's manual, breakdown manual, etc.); learn behaviours which are compatible with safety-critical responsibilities; identify the procedures applicable to accidents; involving persons distinguish the hazards involved in railway
	operations in general;
	- know the principles governing traffic safety;
	- know the principles of electric technology
E-learning environment	- Activity braking curves
e.g. Moodle or other	- Rolling stock monitoring instruments in Finland
	 8 scenarios are presented in special folders. For every scenario is defined what competence the trainee has to acquire, the purpose and content of the scenario, what does the trainee to learn, procedures the trainee has to implement, communication before driving, evaluation of the trainees problem solving capability during this exercise.
Links to study materials	https://edukouvola.sharepoint.com/sites/krao- extranet/Sivut/default.aspx
	NB: must have KRAO permission to pages
Assessment of achieved	KRAO has its own generated assessment process. It is based on continuous observations from instructors and progress checks during







knowledge	training. All theoretical tasks have its own exam after study learning
	process.
	Practical learning starts after theoretical studies are over. Assessment
	continues in daily works, based by EU driver directive. KRAO has
	created electrical monitoring system for observation.
	In the end of the driver course, trainee must proof his/her knowledge
	and driving skills to inspector.

MODULE 4: Control and Command Systems of Rail Traffic		
General objective of the module	The aim of the course is to provide students with fundamental knowledge of Control and Command Systems of Rail Traffic. Consider different types of traffic management systems, to analyse their structure and basic safety solutions.	
Subjects of the module	Subject 2. Policy and regulations in the Rail Transport	
Selected E-learning sub	ject: Policy and regulations in the Rail Transport	
Covered ECTS	The course is expected to provide 4 ECTS, comprising 8 academic hours of face-to-face instruction and 56 academic hours of independent study.	
Type of learning material -	Text book	







Hyperlinks to websites,	
Multimedia)	
Learning objectives	The aim of the course is to provide students with fundamental knowledge of control and command systems of rail traffic. Consider different types of traffic management systems, to analyse their structure and basic safety solutions.
Learning outcomes	For a passing grade, a student must: - know basic international treaties in the field of international passenger transportations (СМПС, КОТИФ/ЦИВ); - know basic parameters for the following subsystems: infrastructure (track and track facilities), rolling stock (locomotives and passenger wagons, motor wagon rolling stock)
	Competences and skills
	For a passing grade, a student must:
	 know interoperability policy bases and technical specifications structure, it application features on the bases of contact group ОСЖД/ЕЖДА work in the interaction of railway system track 1520mm/1435mm; be able to navigate in the international organizations normative-technical documentation in the field of railway
E-learning environment e.g.	(ОСЖД, ОТИФ, МСЖД) and know basic tendencies of development Moodle Platform
Moodle	







Links to study materials	Intranet network of RTU
Assessment of achieved	Exam test
knowledge	

MODULE 5: Logistics Management and Operating of Rail Transport		
General objective of the module	This module provides a common understanding of the railway system, management and technology required for sustainable and intelligent rail freight system operation and design. The developed module within the learning material is used for formal and continuing education for all partners of this project	
Subjects of the module	The following themes have been highlighted: Role of the Rail Transport in the Supply Chain Policy and Regulations in the Rail Transport Railway Freight Operations and Management Railway Asset Management and Pricing Rail Environment and Crew Management	
Selected E-learning subject: Railway Asset Management and Pricing		
Covered ECTS	The course is expected to provide 3 ECTS, comprising 16 academic hours of face-to-face instruction and 62 academic hours of independent study.	
Type of learning material - learning material (Presentation,	E –learning course	







Text book, Official documents of	
European Commission,	
Hyperlinks to websites,	
Multimedia)	
Learning objectives Learning outcomes	Railway Asset Management and Pricing is a submodule of project module 5, Logistics Management and Operating of Rail Transport. The learning objective of this submodule is the acquisition of knowledge of railway management and pricing at a level corresponding to EQF level 6 for railway engineers, in particular, knowledge of asset management, price formation and calculation, and railway administration Upon successful completion of the course, students will: • understand the asset-centric business model for railways, knowing how to acquire and use resources taking into account life-cycle costs, service quality and safety, and environmental impacts; • be familiar with price formation and calculation methods and be able to relate railway enterprise costs and revenue to assets and sources of financing; • have an overview of the legislative environment for the railway sector, including cross-border contracts, which they will then be able to use in the scope of their
	professional and occupational activities
E-learning environment e.g. Moodle	Moodle







Assessment of achieved knowledge The results of achieved learning outcomes are given on the scale from 0 to 5. 5 - excellent 4 - very good 3 - good 2 - satisfactory 1 - sufficient 0 - insufficient	Links to study materials	http://ekool.tktk.ee
		scale from 0 to 5. 5 - excellent 4 - very good 3 - good 2 - satisfactory 1 - sufficient





